

## Datasheet

# 1000Mbps PoE Switch

WK-PS305 | WK-PS310



## Overview

1000Mbps PoE series switch offers 4/8 1000Mbps PoE ports and 1/2 Uplink Ethernet ports, which provides an affordable PoE solution, empowering your CCTV, and other IP-based devices up to 250m away, to break free from traditional PoE distance limitations. Support for enabling VLAN, Extend, and PD Alive functions through smart DIP switches provides much value to basic networking requirements. You are creating a multi-functional and reliable CCTV network solution.

## **Features**

### PoE 250m Long Distance to Extend Network

DIP switch provides Extend mode. PoE ports can transmit data and power up to 250 meters. No further hardware or configuration is necessary, easy—to—use, and cost—saving. Perfect for surveillance camera deployment in large areas.

### Smart PoE Watchdog to Detcect and Reboot Offline PD Device

All PoE ports enable PD Alive function, which can detect and reboot the offline compliant PoE powered devices.

## Port Isolation to Prevent Broadcast Storm

With VLAN mode, all PoE ports only can communicate with uplink ports. Avoid data leakage between each port and prevent broadcast storms from disabling the network.

#### Fanless Design

Fanless design, to provide you with a quiet working environment, suitable for office, hotel and other application scenarios.

# Specifications





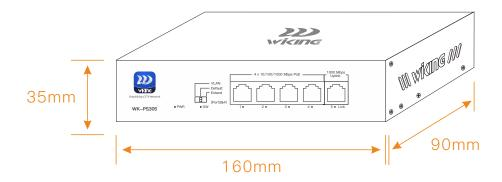
Model	WK-PS305	WK-PS310
Hardware Specifications		
Interfaces		
Downlink Ports	4*10/100/1000Mbps RJ45 PoE Ports	8*10/100/1000Mbps RJ45 PoE Ports
Uplink Ports	1*100/1000Mbps RJ45 Port	2*100/000Mbps RJ45 Ports
PoE		
PoE	Port 1-4: AF/AT MCU PSE 30W	Port 1-8: AF/AT MCU PSE 30W
PoE Output	30W	
PoE Pin Assignment	1/2(+), 3/6(-)	
PoE Power Budget	45W	76W
Switch Property		
Standards and Protocols	IEEE 802.3, IEEE 802.3u, IEEE 802.3x, IEEE 802.3ab, Compatible with IEEE 802.3af, Compatible with IEEE 802.3at.	
Forwarding Mode	Store and Forward	
Switching Capacity	10Gbps	20Gbps
Packet Forwarding Rate	7.44Mpps	14.88Mpps
MAC Address Table	2k	2k
Packet Buffer Memory	3Mbit	
Jumbo Frame	15KB	

Model	WK-PS305	WK-PS310	
Power Supply			
Input Power	100~240V AC 50/60 Hz		
Power Consumption	Idle: 10W 100% Traffic Rate with PoE: 55W	Idle: 14W 100% Traffic Rate with PoE: 90W	
Physical Characteristics			
LED Indicators	PWR Solid on: The system power supply is normal Off: The system power supply is abnormal Link Solid on: A link has been established on the interface Blinking: Data is being transmitted or received on the interface Off: No link is established on the interface SW Solid on: VLAN mode enable Blinking: Extend mode enable Off: Default mode, disable VLAN and Extend mode		
Fan Quantity	Fanless		
Switch Dimensions	160*90*35mm	200*118*44mm	
Package Dimensions	203*130*45mm	245*190*60mm	
Weight	Net Weight: 0.40kg	Net Weight: 0. 61kg	
	Package Weight: 0.47kg	Package Weight: 0.89kg	
Material	Iron		
Installation	Desktop, Wall-mount		

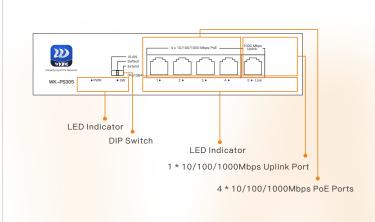
Model		WK-PS305	WK-PS310
Button			
DIP Switch		VLAN  Enable VLAN and PD Alive mode. All downlink ports are isolated but can communicate with uplink ports. All PoE ports enable the PD Alive mode to detect and reboot the offline–compliant PoE–powered devices.  Default  The transmission distance of the PoE port can be up to 100m with 1000Mbps and disable VLAN, PD Alive mode.  Extend  Enable Extend and PD Alive mode. The transmission distance of port3&4  (WK–PS305)/ port7&8(WK–PS310) can be up to 250m, but the rate is limited to 10Mbps. All PoE ports enable the PD Alive mode to detect and reboot the offline–compliant PoE–powered devices.	
Environmenta	al		
Reliability	Surge Immunity	IEC 61000-4-5  Common mode ±4kV  Differential mode ±2kV	
	ESD Protection	IEC 61000-4-2 Contact discharge ±6kV Air discharge ±8kV	
Operating En	Operating Environment 0°C to 40°C(14°F to 131°F); 10%~90% RH no condensation		condensation
Storage Environment		-40°C to 70°C(-40°F to 158°F); 5%~90% RH no condensation	
Others			
Certification		CE, FCC, RoHS, UKCA, RCM	

#### WK-PS305

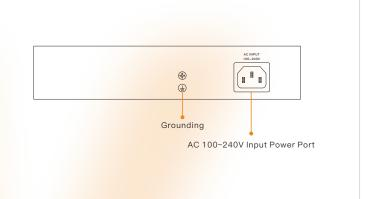
## Dimensions (mm)



## Front Panel

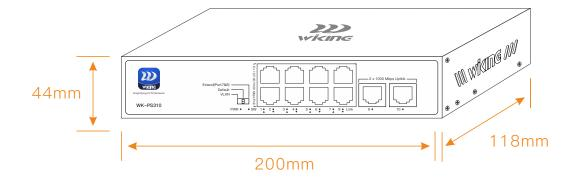


# Rear Panel

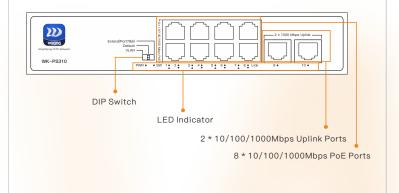


#### WK-PS310


## Dimensions (mm)



## Front Panel



## Rear Panel



# **Package Contents**

Welcome to order our products. After purchasing, you will receive:

Items	Quantity
Switch	1 pcs
AC Power Cord	1 pcs
Quick Installation Guide	1 pcs



Wireless-Tek Technology Limited

Address: Building 3, Units 1801-1807, 1812, Huagiang Era

Plaza, Tangwei Community, Fuhai Street, Bao'an District,

Shenzhen City, Guangdong Province, China.

Website:www.wireless-tek.com

Tel:86-0755-32811290

Email:sales@wireless-tek.com

Technical Support:tech@wireless-tek.com







Cloud Management



Company Website

©2024 Wireless-tek Technology Limited. All Rights Reserved.

Version, V1.0, updated 2024.11.20.

The information in this document is subject to change without notice.

Every effort has been made in the preparation of this document to ensure accuracy of the contents, but all statements, information, and recommendations in this document do not constitute a warranty of any kind, express or implied.